# Entry Task

Answer the following on a sticky note/scrap paper/back of your transcript:

- 1. What is your current post-HS plan?
  - Apprenticeship
  - Community College (2-year)
  - Employment
  - 4-year College or University
  - Internship
  - Military
- 2. How many high school credits did you earn in middle school?
- 3. What is the name of your JHS Counselor?



#### WELCOME TO JACKSON

#### Today we are going to:

- Identify your school counselors & support team!
- Discuss credits and your graduation requirements
- How to read a transcript
- Identify some tools for success
- Complete your HS & Beyond Plan Survey

# JHS Counseling Team!



**Ms. Rios** A – Ce: Gr. 9-10



Mrs. Hormuth
A – Ce: Gr. 11-12
M: Gr. 9-12



**Mr. Gerig** Cf – F



Mr. Cain G – J



Mrs. Williams



**Mr. Turner** N – Re



**Mr. Lerner** Rf – Tg



Mrs. Gregg Th – Z



**Mr. Sugawara**Counseling
Secretary

Use this QR Code to contact your School Counselor



#### Additional Supports

#### College/Career Guidance

- Educational & career planning
- Classroom college/career
- Career awareness& exploration
- Job search information
- Military, apprenticeship, technical, 2-year, 4-year college information

<u>Staff</u>



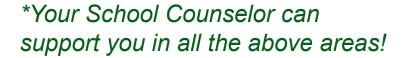
**Mr. Dahlke**College/Career
Specialist



Ms. Pewitt
HS & Beyond
Facilitator
(at Jackson on
Wednesdays)



Ms. Britt Registrar, Transcripts





# Additional Supports

#### **Academics**

- Review Graduation requirements
- Schedule & Registration Planning
- Options and procedures for making up classes and credits (credit recovery)

**Staff** 



Ms. Linder Success Coordinator



Ms. Thomsen
Assessment
Coordinator



Ms. Felder IEP Success Coordinator



Ms. Childers
Multi-Lingual
Success
Coordinator

\*Your School Counselor can support you in all the above areas!

### Additional Supports

# Personal & Social Services

- Peer mediation
- Practice decision making skills
- Intrapersonal & interpersonal development
- Crisis counseling & referral

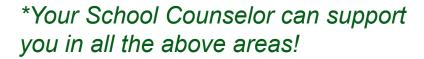
#### **Staff**



Ms. Rosario Student & Family Advocate



**Ms. Shiner** Intervention Specialist





# Graduation Requirements

**English** 

**Social Studies** 

Math

Science

P.E.

Health

**Career & Tech Ed** 

**Fine Arts** 

**World Language** 

**Electives** 

**Total** 

4.0 Credits

3.0 Credits

3.0 Credits

3.0 Credits

1.5 Credits

0.5 Credit

1.0 Credit

2.0 Credits\*\*

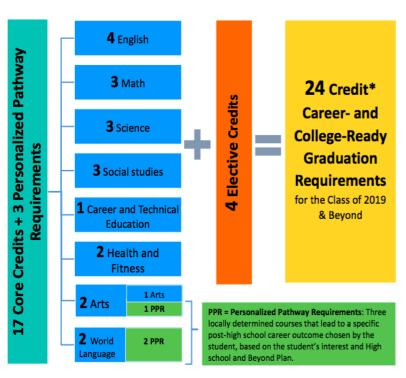
2.0 Credits\*\*

4.0 Credits

24.0 Credits

How Do the 24-Credit Graduation Requirements Add Up?

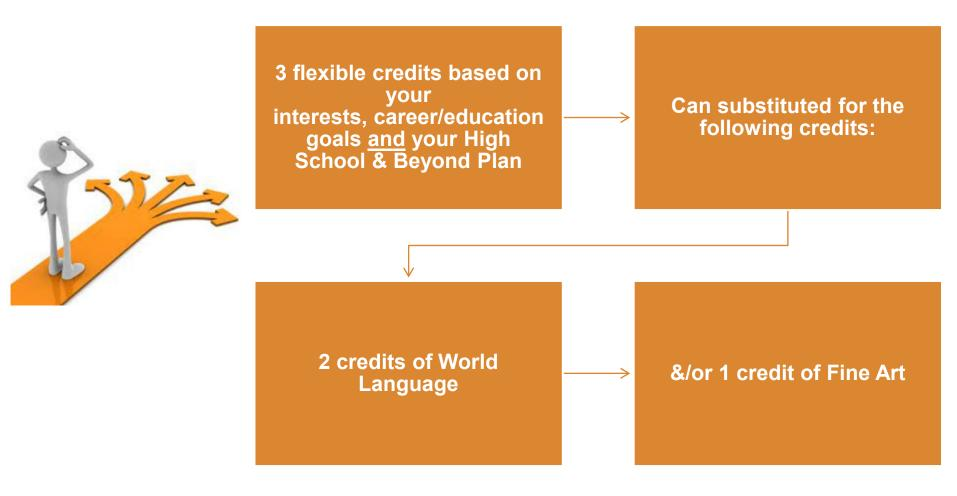




<sup>\*\*</sup>Personalized Pathway Requirement



# Personalized Pathway Requirements (PPRs)





# Graduation Pathways & Requirements

#### **Primary Pathway:**

- Smarter Balanced ELA (gd. 10)
- Smarter Balanced Math (gd. 10)
- Washington Comprehensive Assessment of Science (gd. 11)

#### **Additional Requirements:**

- Senior Quantitative Course (Science or Math)
- College & Career Readiness Seminar (CCRS)
- High School & Beyond Plan (we are working on this today!)

#### Career & Technical Education (CTE) Pathwa

#### JHS Course Options

Must earn 2.0 credits in one of the following pathways

#### Agriculture Education & Science

- AP Environmental Science (1.0 credit)
- Biology and the Environment (1.0 credit)

**Family and Consumer Sciences** 

Introduction to Education (1.0 credit)

Nutrition & Food Prep 1 (0.5 credit)

Nutrition & Food Prep 2 (0.5 credit)

Nutrition & Wellness (0.5 credit)

CCRS or Career Choices (0.5 credit)

- Sustainable Agriculture (1.0 credit)
- CCRS or Career Choices (0.5 credit)

AP Psychology (1.0 credit)

Family Health (0.5 credit)

Independent Living (0.5 credit)

#### AP Computer Science A (1.0 credit)

- AP Computer Science Principles (1.0 cred
- AP Macroeconomics (1.0 credit)
- AP Microeconomics (1.0 credit)

**Business & Marketing** 

Accounting 1 (0.5 credit)

Accounting 2 (0.5 credit)

- Business Law (0.5 credit)
- Business Operations (1.0 credit)
- Computer Applications (0.5 credit)
- Computer Prog Graphics/Animation 1 ( Computer Prog - Graphics/Animation 2 (
- Cybersecurity and Networking (1.0 credit
- Economics (0.5 credit)
- Entrepreneurship (1.0 credit)
- Foundations of Business & Marketing (1.0
- Introduction to Law (0.5 credit)
- Publications 1-4 (1.0 credit each)
- Social Media Marketing (0.5 credit)
- Web Design (0.5 credit)
- Worksite Learning (0.5 credit)
- CCRS or Career Choices (0.5 credit)

#### **Health Sciences**

- Anatomy & Physiology (1.0 credit)
- Biotechnology (1.0 credit)
- Medical Terminology (1.0 credit)
- Intro to Health Science Careers (1.0 credit)
- Sports Medicine 1 (0.5 credit)
- Sports Medicine 2 (0.5 credit)
- CCRS or Career Choices (0.5 credit)

- Skilled & Technical Sciences
- AP 2-D Art & Design (1.0 credit) AP 3-D Art & Design (1.0 credit)
- Digital Photography 1 (0.5 credit)
- Digital Photography 2 (0.5 credit)
- Graphic Design 1-3 (0.5 credit each)
- Introduction to Graphic Design (0.5 credit
- NJROTC 1-4 (1.0 credit each)
- Robotics & Mechatronics (1.0 credit)
- Robotics Tech (1.0 credit)
- Technical Theatre 1 (1.0 credit)
- Technical Theatre 2 (0.5 or 1.0 credit)
- Technical Theatre 3 (0.5 or 1.0 credit)

#### CCRS or Career Choices (0.5 credit)


Skill Center Programs Sno-Isle (3.0 credit)

#### STEM

- AP Physics 1 & 2 (1.0 credit each)
- Astronomy & Aerospace Engineering (1.0 credit)
- Coordinated Science (1.0 credit taken in 8th grade)
- Engineer Your World (1.0 credit)
- Physics in the Universe (1.0 credit)
- CCRS or Career Choices (0.5 credit)

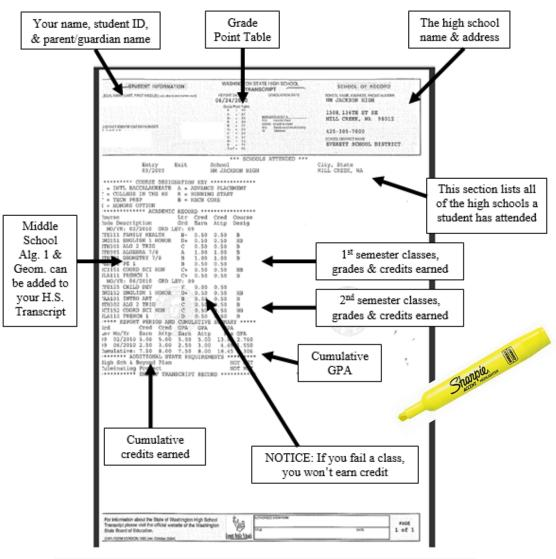
Can use .5 CCRS or Career Choices to complete a CTE pathway

#### Reading Your Transcript (Complete Blue Sheet)



#### The High School Transcript used by all Washington State High schools

A transcript is a paper that summarizes your classes, grades and cumulative GPA. Colleges use your transcript to review your academic career and potential. Employers may use it to get a sense of what kind of employee you will be. The National College Athletic Association uses it to determine recruitment eligibility. Your transcript reports your classes and your grades.



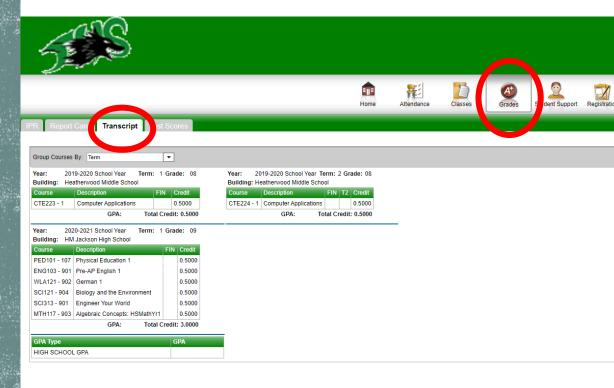
# High School Credit Earned Middle School

# Currently, there are 3 options for each HS class completed in Middle School

- 1. Leave as is (all HS classes completed in MS shows as credit and grade on HS transcript)
- Remove credit and grades from HS transcript
- 3. Remove grade, but leave credit on HS transcript (grade is marked "CR" for Credit)

Contact your JHS Counselor or the Registrar to receive paperwork to complete Options 2 or 3 above BEFORE the end of your Junior Year.

# Access Your Transcript in Home Access Center





#### Additional Opportunities



**Advanced Placement** 





**College in the High School** 



**NJROTC** (at Everett HS)











**Running Start** 









**Sno-Isle Tech** (Apps Opened Nov. 3)





# Student / Family Resources

- Parent University & Guardian Webpage
- JHS Website & JHS Counseling Webpage
- Academic Supports
- Therapy/counseling resources
  - Counseling resource webpage
  - Virtual Calming Room
  - Contact your primary care provider
  - Connect with school counselor for referral through Care Solace

#### Tools for success!



Attend school every day (monitor attendance)



Use a Planner/Calendar App



Set homework time every day (1 hour min., start with 2 min.)



Make a weekly appointment with family to check grades and <a href="Canvas">Canvas</a> (student led)



Manage your phone use/social media (set your own parental locks)



#### More Tools for success!

#### 1. Practice good sleep habits

(no phone in room, use alarm clock/watch, set bedtime, limit food/caffeine, etc.)

- 2. Get involved (ASB, Clubs, Sports, Community)
- 3. Give grace & practice patience (with yourself & your friends/family)

#### 4. Utilize your supports:

- Teacher office hours
- PACK Time
- Counselor/Support Staff







Utilize the resources available on our website



Reach out to your teachers



Contact <u>school</u> <u>counselor</u> and/or appropriate support coordinators

#### **Questions?**

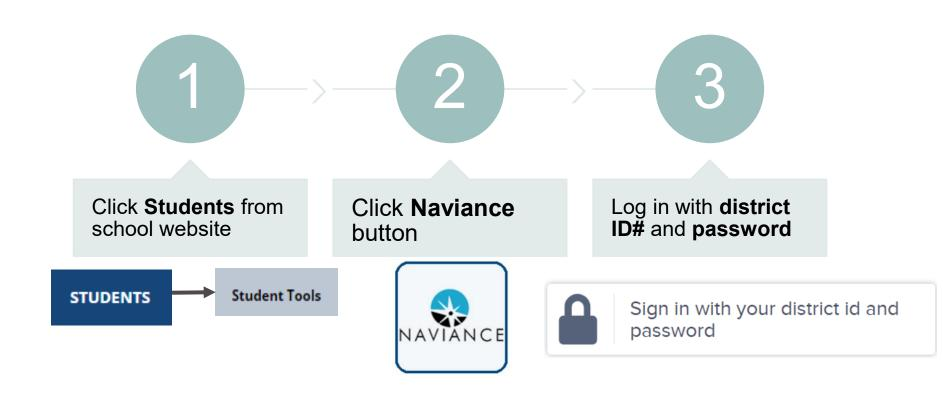


#### Access Your High School & Beyond Plan Survey





#### Log in to Naviance...





#### How to find your tasks

- 1. Click on <a href="PLANNER">PLANNER</a>
  (at the top of the page)
- 2. Click on To-Dos

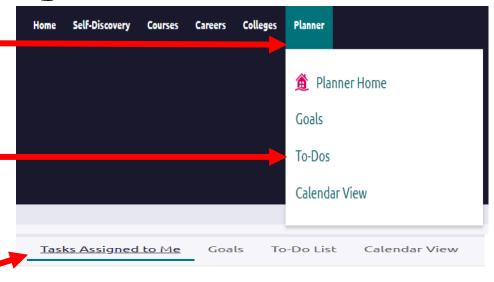
3. Select Tasks Assigned to Me

- 4. Click Complete 9 or 10th Gr.

  High School and Beyond

  Plan under "Tasks you Need to

  Work On"
- 5. Click **Take this survey** on the right side of the screen



#### My Tasks

Tasks are assigned to you by your school. They can be pretty imposure to go through them to be sure you're on track.

TASK 9th Gr. - Complete My 9th Gr. High School and Beyond Plan
DUE Saturday Jul 15, 2023
Assigned by Sarah Pewitt





To complete this task, you need to take this survey

#### Survey instructions



Please review the survey instructions based on your grade level.

#### Guide to: My High School and Beyond Plan 9th Grade Year



Non-US rollens

College prepischool

Career education Apprenticeship program

Other - please type a response

- Questions 1-5: On your own
- Question 6: If you are unsure, you can check back to see if you have saved any careers or career clusters in Naviance. Favorite Careers and Clusters
- Question 7: Add specific career ideas if you know them. If not, move on to question 8.
- Question 8: At this point in time, share what you think you might do after high school.
- Question 9 11: Based on your current courses, choose Option A or Option B. (\*Check with the counselor if you are unsure.)
- Question 12: If you chose Option B for Question 11 give your other options for career-related electives. (\*Check with the counselor if you are unsure.)
- Question 13: Based on your current courses, choose Option A or Option B. (\*Check with the counselor if you are unsure.)
- Question 14: If you chose Option B for Question 13 give your other options for careerrelated electives. (\*Check with the counselor if you are unsure.)
- Question 15: Choose Grade 10: Meet standard on math Smarter Balanced Assessment. (\*This can be updated after the HSBP Survey 10th Grade Year.)
- Question 16: Choose Grade 10: Meet standard on math Smarter Balanced Assessment. (\*This can be updated after the HSBP Survey 10th Grade Year.)
- Questions 17-23: On your own

Guide to: My High School and Beyond Plan 10th Grade Year



- Questions 1-5: On your own
- Question 6: If you are unsure, you can check back to see if you have saved any careers or career clusters in Naviance. Favorite Careers and Clusters
- Question 7: Add specific career ideas if you know them. If not, move on to question 8.
- Question 8: At this point in time, share what you think you might do after high school.
- Non-US college College prep school Question 9 - 10: Based on your current courses, choose Option A or Military Career education Option B. (\*Check with the counselor if you are unsure.) Apprenticeship program • Question 11: Based on your current courses, choose Option A or Option B. (\*Check with the counselor if you are unsure.)
- Question 12: If you chose Option B for Question 11 give your other options for careerrelated electives, (\*Check with the counselor if you are unsure.)
- Question 13: Based on your current courses, choose Option A or Option B. (\*Check with the counselor if you are unsure.)
- . Question 14: If you chose Option B for Question 13 give your other options for careerrelated electives. (\*Check with the counselor if you are unsure.)
- Question 15: Choose Grade 10: Meet standard on math Smarter Balanced Assessment. (\*This can be updated after the HSBP Survey 11th Grade Year.)
- Question 16: Choose Grade 10: Meet standard on math Smarter Balanced Assessment. (\*This can be updated after the HSBP Survey 11th Grade Year.)
- Questions 17-25: On your own

# After the survey... what can I do?



9 <sup>th</sup> Grade	10 <sup>th</sup> Grade
Required 9th Grade HSBP Tasks:	Required 10 <sup>th</sup> Grade HSBP Tasks:
In Naviance  Task 1: Click Learning and Productivity inventory Click Self-Discovery	In Naviance  Task 1: Click StrengthsExplorer Click Self-Discovery
<ul> <li>Task 2:</li> <li>Click Colleges</li> <li>Click SuperMatch to explore options</li> </ul>	<ul> <li>Task 2:</li> <li>Click About Me</li> <li>Click Resume</li> <li>Click + symbol to add items to resume</li> </ul>

